



Rollercoaster

Keynote by Florian Grummes
September 27th, 2023



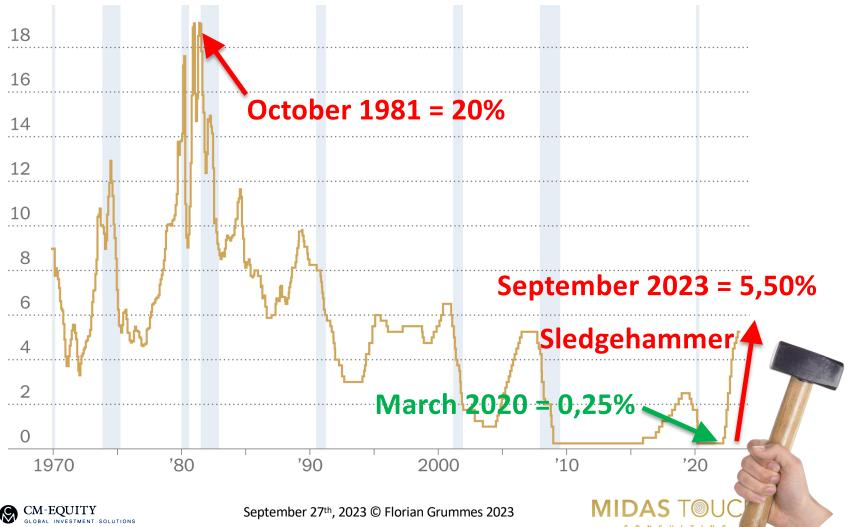
Disclaimer & Limitation of Liability

All published information represents the opinion and analysis of Mr Florian Grummes, based on data available to him, at the time of writing. Mr. Grummes's opinions are independent and his own and are not a recommendation or an offer to buy or sell securities.

As trading and investing in any financial markets may involve serious risk of loss, Mr. Grummes recommends that you consult with a qualified investment advisor, one licensed by appropriate regulatory agencies in your legal jurisdiction and do your own due diligence and research when making any kind of a transaction with financial ramifications.

Although a qualified and experienced stock market analyst, Florian Grummes is not a Registered Securities Advisor. Therefore Mr. Grummes's opinions on the market and stocks can only be construed as a solicitation to buy and sell securities when they are subject to the prior approval and endorsement of a Registered Securities Advisor operating in accordance with the appropriate regulations in your area of jurisdiction. Past results are not necessarily indicative of future results.

The passing on and reproduction of this presentation is only legal with a written permission of the author.

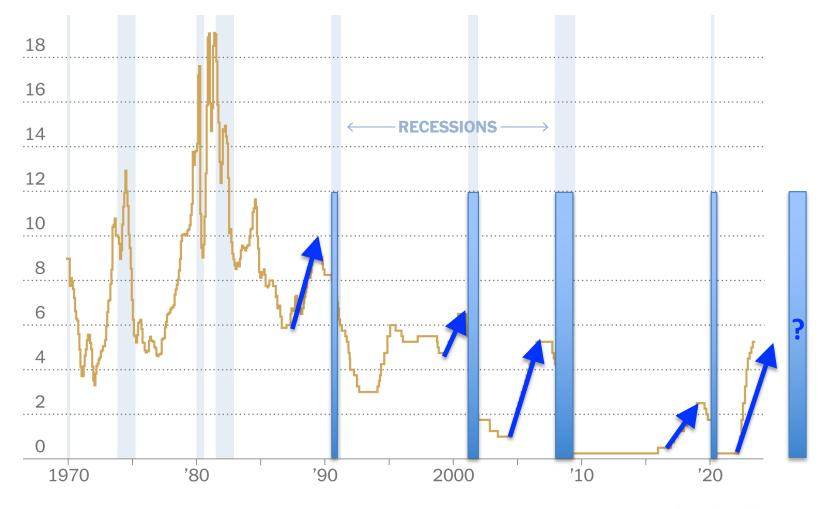


12:31













Bank Term Funding Program







US 10y Yields





German 10y Bund Yields





12:31

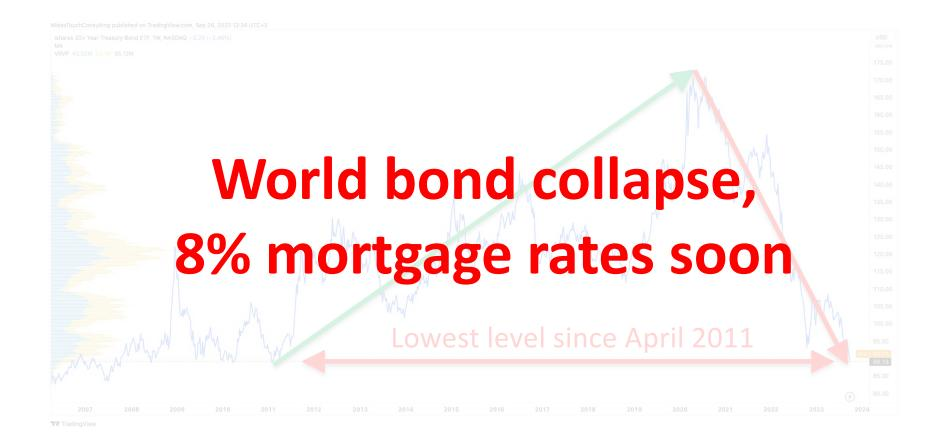
iShares 20+ year Treasury Bond ETF







iShares 20+ year Treasury Bond ETF

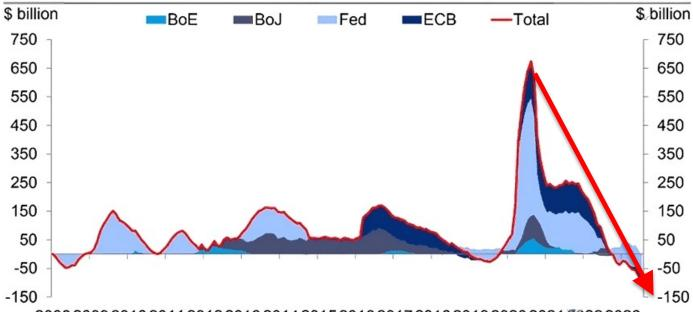






Global Quantitative Tightening

Monthly flow of G4 central bank asset purchases (6m moving average)



 $2008\,2009\,2010\,2011\,2012\,2013\,2014\,2015\,2016\,2017\,2018\,2019\,2020\,2021\,2022\,2023$

Source: Fed, ECB, BoJ, BoE, Haver Analytics, Deutsche Bank

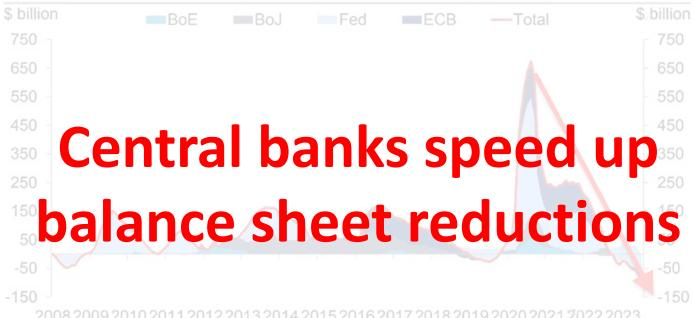
Deutsche Bank Luzzetti, Zeng, Ryan, Weidner





Global Quantitative Tightening

Monthly flow of G4 central bank asset purchases (6m moving average)



2008 2009 2010 2011 2012 2013 2014 2015 2016 2017 2018 2019 2020 2021 2022 2023

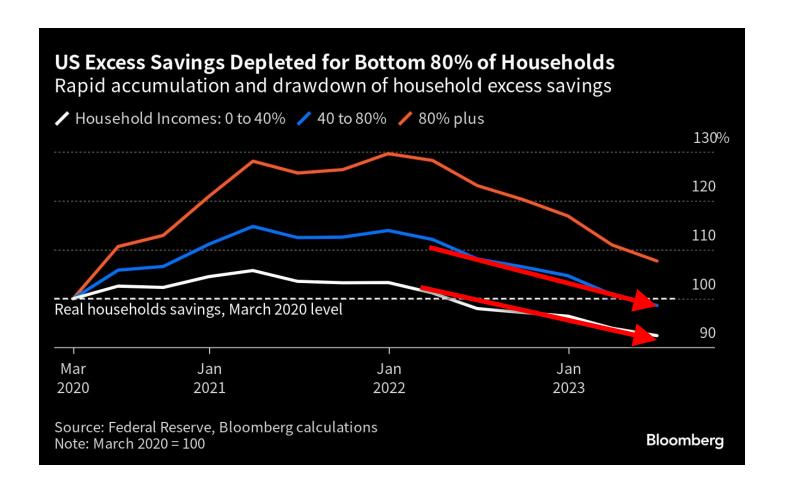
Source: Fed, ECB, BoJ, BoE, Haver Analytics, Deutsche Bank

Deutsche Bank Luzzetti, Zeng, Ryan, Weldne





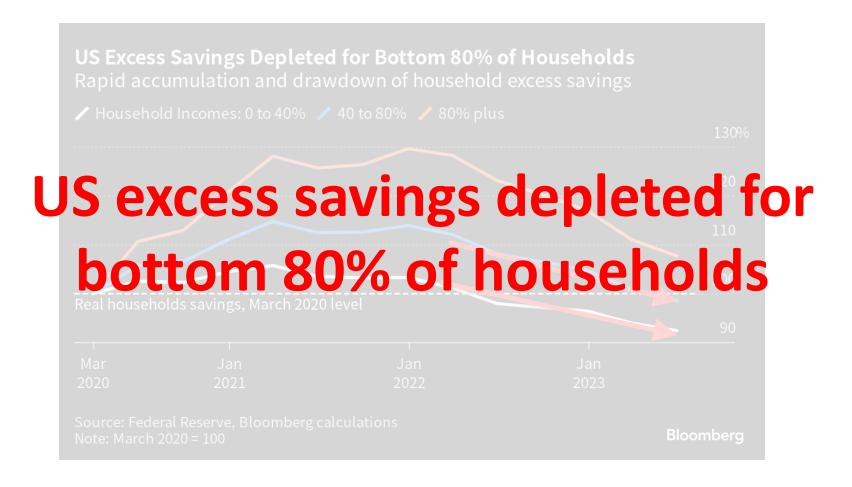
Excess Liquidity







Excess Liquidity

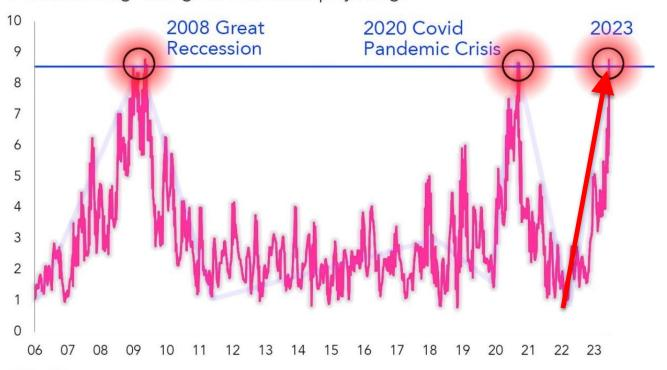


September 27th, 2023 © Florian Grummes 2023



US Bankrupcy Filings

4-Week Moving Average of U.S. Bankruptcy Filings



2006 - 2023 Source: Apollo Research, WhaleWire





US Bankrupcy Filings

4-Week Moving Average of U.S. Bankruptcy Filings



US bankrupcy filings surge to dangerous levels like 2008



2006 - 2023 Source: Apollo Research, WhaleWire





Credit Card Delinquencies

Year-Over-Year Growth in Credit Card Delinquency

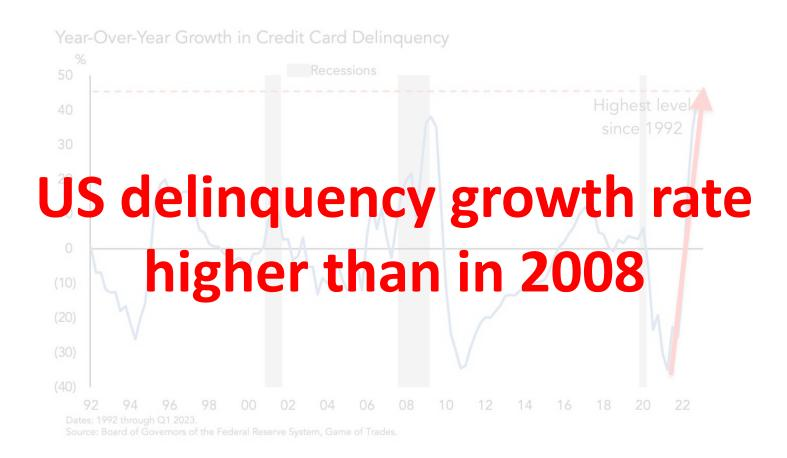


Source: Board of Governors of the Federal Reserve System, Game of Trades.





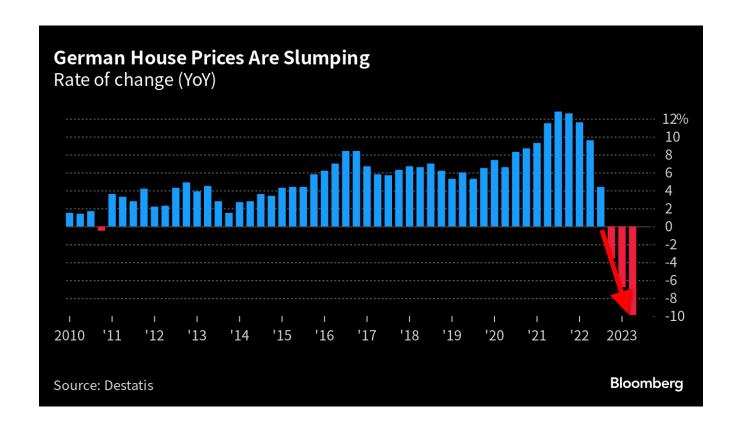
Credit Card Delinquencies







German Real Estate







German Real Estate







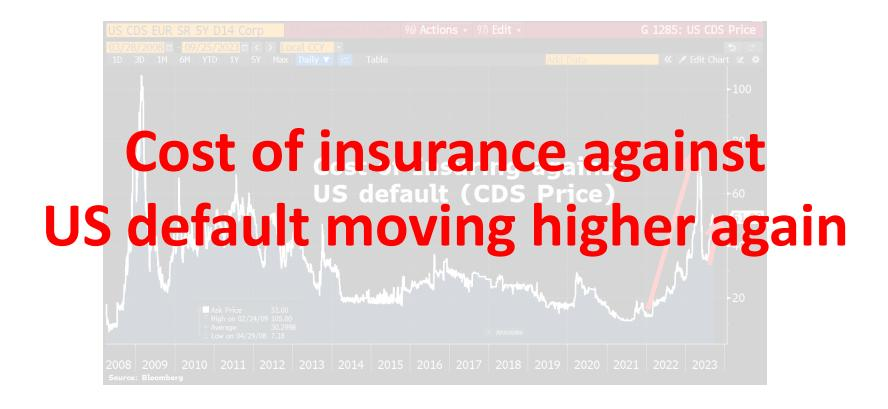
Credit Default Swap







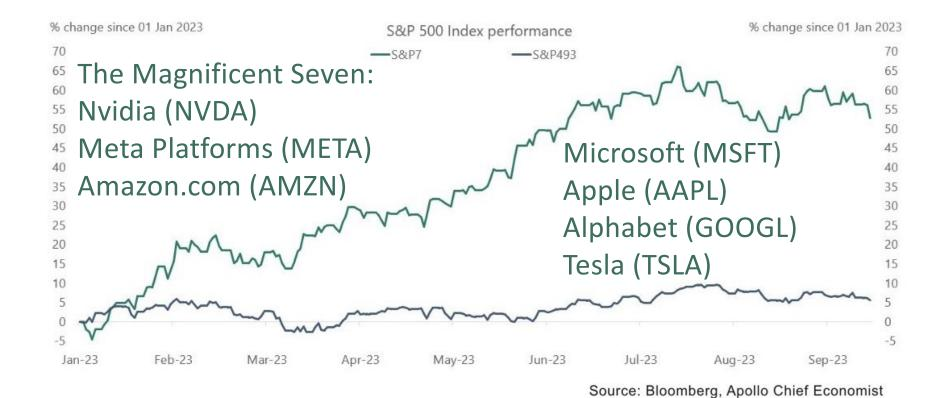
Credit Default Swap







Stock-Markets







Stock-Markets



Source: Bloomberg, Apollo Chief Economist





Nvidia



THE MAD KING

MACROECONOMICS - FINANCE - BUSINESS - TECHNOLOGY

NVIDIA - THE RED FLAGS

No Smoke without a Fire



"A real engineer builds bridges. A financial engineer builds dreams. And when those dreams turn out to be nightmares, other people pay for it." – Andrew Sheng

https://themadking.com/article/nvidia-the-red-flags/

https://themadking.com/article/nvidia-dont-believe-the-hype/






Nvidia



Don't believe the hype!





"A real engineer builds bridges. A financial engineer builds dreams. And when those dreams turn out to be nightmares, other people pay for it." – Andrew Sheng

September 27th, 2023 © Florian Grummes 2023

How much currency will have to be printed?

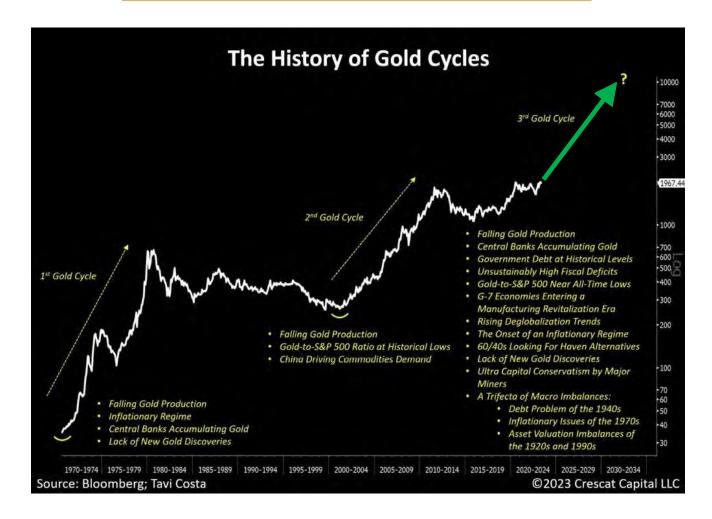
-> More than ever before!!





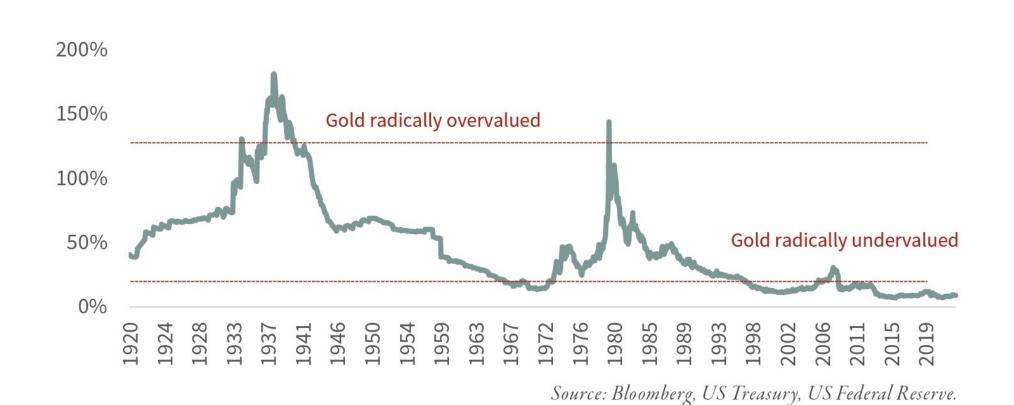


The History of Gold Cycles





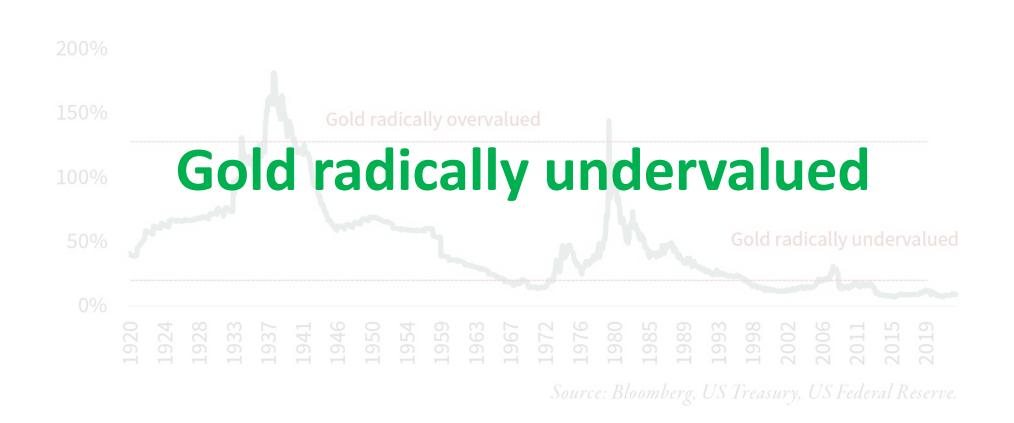
US Treasury Gold Holdings / Federal Reserve Monetary Base







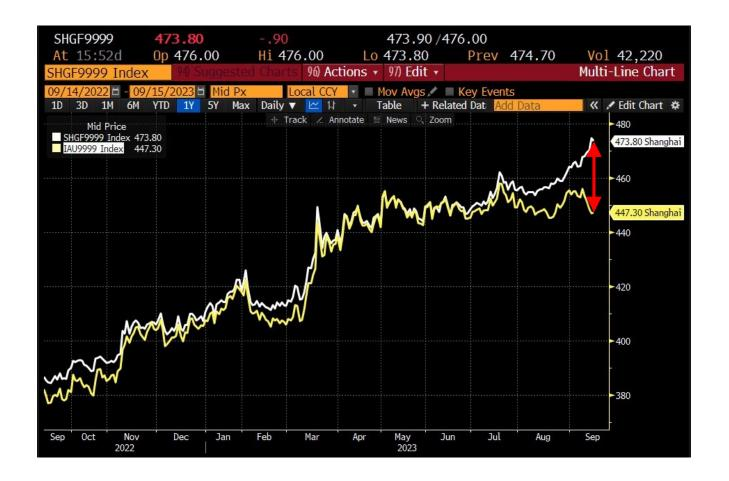
US Treasury Gold Holdings / Federal Reserve Monetary Base







Shanghai Gold Exchange Premiums







Shanghai Gold Exchange Premiums







Gold Big Picture







Gold Big Picture

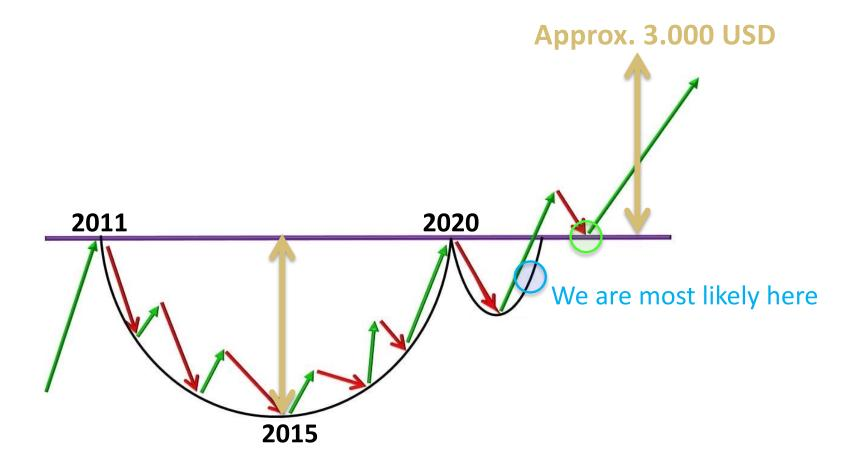








Cup & Handle Pattern







Gold Daily Chart









Gold Daily Chart







Gold Daily Chart



17 TradingView





Gold Seasonality







Gold Seasonality



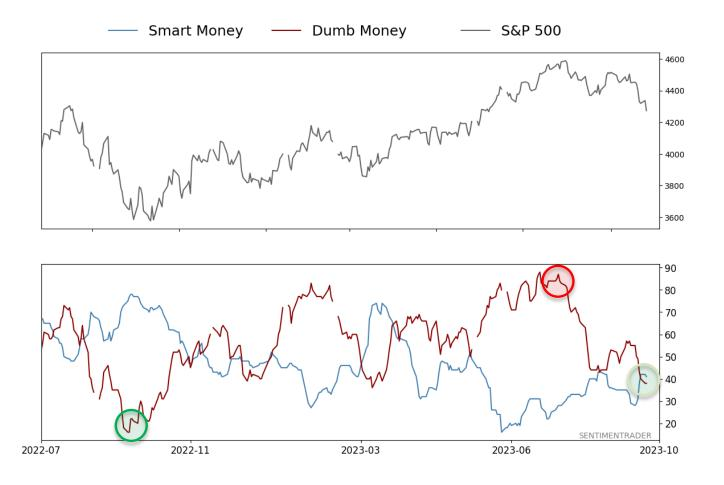
Be patient with any gold related investments until mid of December







Stock Market Sentiment





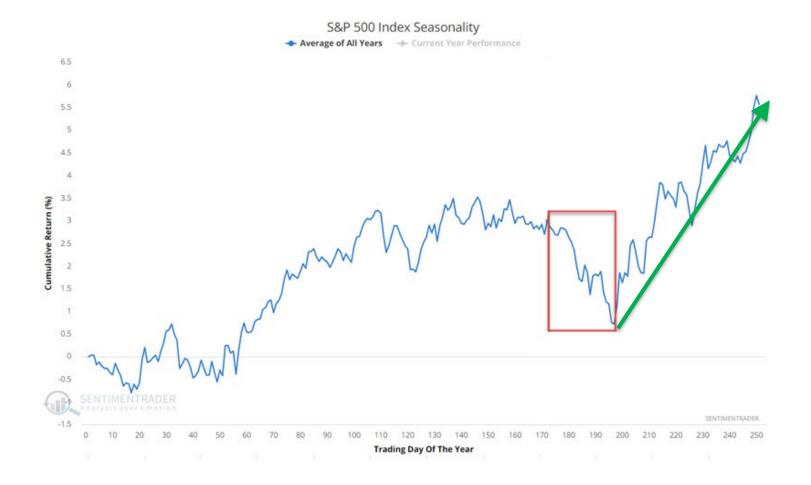


Stock Market Sentiment





Stock Market Seasonality







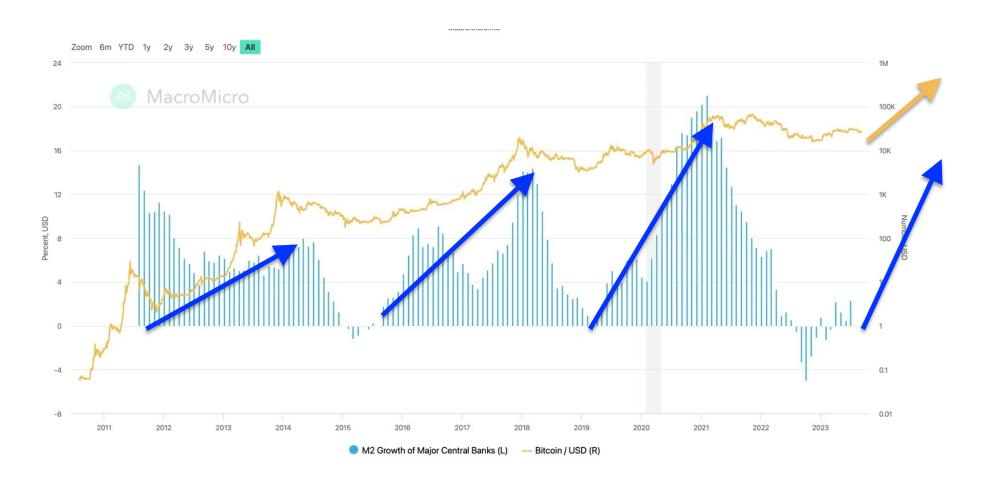
Stock Market Seasonality







Bitcoin Bitcoin vs. M2 Money Supply Growth







Bitcoin Bitcoin vs. M2 Money Supply Growth








Bitcoin







"My wife's a Keynesian — she's always spending herself out of depressions."







Thank you very much

Florian Grummes

www.midastouch-consulting.com



www.midastouch-consulting.com

- Analysis & research on our website
- Weekly gold chartbook
- Weekly silver chartbook
- Weekly crypto chartbook
- Bi-weekly on www.gold.de
- Bi-weekly on www.celticgold.eu
- Telegram channel mastermind group
- Consulting for mining companies
- Media coverage & promotion
- Investment & trading consulting & mentoring

MIDASTOUGH

CONSULTING